JETCOM SELF-PRIMING CENTRIFUGAL ELECTRIC PUMPS

TECHNICAL DATA

Operating range:

from 0.6 to 5.4 m³/h with head up to 54 metres. Liquid quality requirements: clean, free from solid or abrasive contaminants, non-viscous, non-aggressive, uncrystallised and chemically neutral. Liquid temperature range: from 0°C to +35°C for domestic use (EN 60335-2-41). Maximum ambient temperature: +40°C Maximum operating pressure: 6 bar (600 kPa) Maximum suction depth: 8 metres. Installation: fixed in a horizontal position. Special executions on request: alternative voltages and/or frequencies. Motor protection rating: IP 44 Terminal block protection rating: IP 55 Insulation class: F Standard input voltage: single phase 220/240 V / 50 Hz three phase 230/400 V - 50 Hz

APPLICATIONS

Self priming centrifugal pump with excellent suction capacity even in the presence of air bubbles.

Suitable for pumping water with low levels of sandy impurities.

Especially used in domestic water supply installations. Suitable for small farms and gardening, small scale industrial services and where self priming is necessary.

CONSTRUCTIONAL FEATURES OF THE PUMP

Pump body in technocpolymer and motor support in die cast aluminium. Impeller, diffuser, venturi tube and sand guard in technopolymer Stainless steel wear ring. Carbon/ceramic mechanical seal.

CONSTRUCTIONAL FEATURES OF THE MOTOR

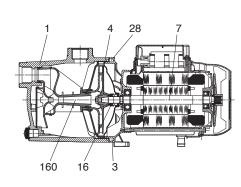
Asynchronous type, closed, with external air cooling. Rotor mounted on oversized greased-for-life ball bearings, to guarantee low noise and long life. Incorporated thermo-amperometric protection and permanently inserted capacitor in the single phase version. It is recommended to use overload protection for three phase motor protection, in compliance with current legislation. Manufactured pursuant to CEI 2-3 and CEI 61-69 (EN 60335-2-41).



JETCOM SELF-PRIMING CENTRIFUGAL ELECTRIC PUMPS

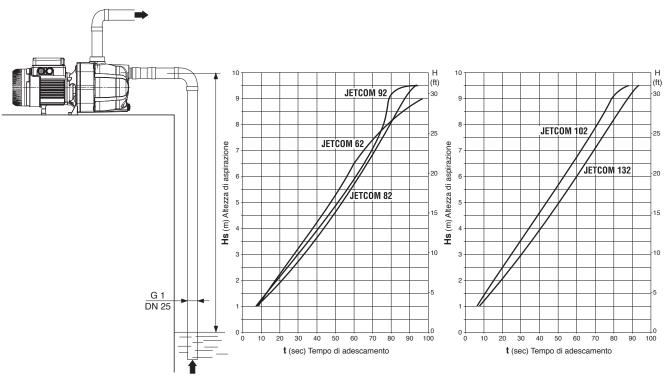
MATERIALS

N°	PARTS *	MATERIALS
1	PUMP BODY	TECHNOPOLYMER A
4	IMPELLER	TECHNOPOLYMER A
7	SHAFT WITH ROTOR	AISI 416 STAINLESS STEEL X12 CrS13 - UNI 6900/71
16	MECHANICAL SEAL	CARBON/CERAMIC
28	OR GASKET	NBR RUBBER
36	SEAL HOLDER COVER	AISI 304 STAINLESS STEEL X5 CRNi 1810 - UNI 6900/71
160	VENTURI DIFFUSER NOZZEL GROUP	TECHNOPOLYMER A



* In contact with liquid

SELF PRIMING CAPACITY



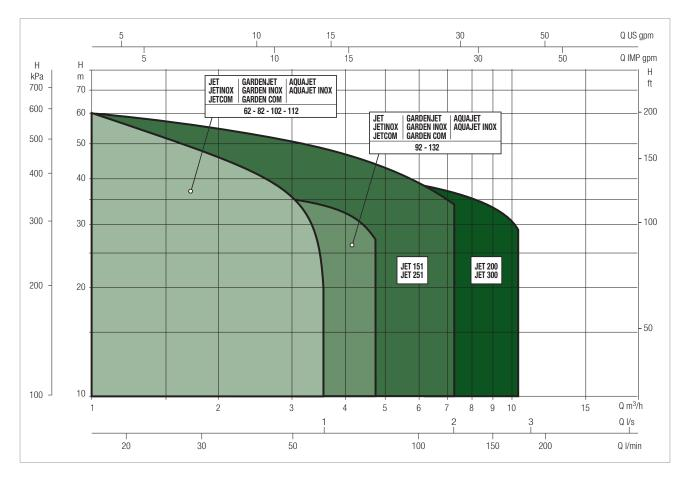


JETCOM SELF-PRIMING CENTRIFUGAL ELECTRIC PUMPS

PERFORMANCE RANGE

The performance curves are based on kinematic viscosity values = 1 mm²/s and density equivalent to 1000 kg/m³. Curve tolerance according to ISO 9906.

GRAPHIC SELECTION TABLE

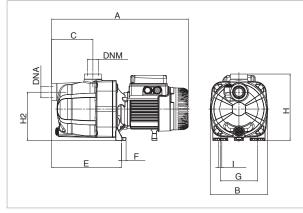


JETCOM SELECTION TABLE

MODEL	Q=m³/h	0	0.6	1.2	1.8	2.4	3.0	3.6	4.2	4.8
MUDEL	Q=I/min	0	10	20	30	40	50	60	70	80
JETCOM 62 M		42	35	29.2	25.6	22.9	13			
JETCOM 82 M		47	40	34	30	26.2	23.5	20		
JETCOM 102 M		53.8	47	41	36.3	32.4	28.8	25.8		
JETCOM 102 T	H (m)	53.8	47	41	36.3	32.4	28.8	25.8		
JETCOM 92 M		36.2	33.5	31	28.4	26	24	21.8	19.6	17.5
JETCOM 132 M		48.3	45.6	42.8	40	37.6	35	32.5	30	27.2
JETCOM 132 T		48.3	45.6	42.8	40	37.6	35	32.5	30	27.2



JETCOM 62-SELF-PRIMING CENTRIFUGAL ELECTRIC PUMPS FOR DOMESTIC WATER SUPPLY Liquid temperature range pumped: from 0 °C to +35 °C - Maximum ambient temperature: +40°C



The performance curves are based on the kinematic viscosity values = 1 mm^2 /s and density equivalent to 1000 kg/m³. Curve tolerance according to ISO 9906.

				ELECTRICAL DATA			
MODEL	POWER SUPPLY	P1	P2 N0	MINAL	In	CAPA	CITOR
	50 Hz	MAX kW	kW	HP	А	μF	Vc
JETCOM 62 M	1x220-240 V ~	0.72	0.44	0.6	3.12	12.5	450

P H kPa m

400

300 - 30

200 - 20

100 - 10

0

Ó

JETCOM 62

0,5

10

0,2

Hs

1,5 0,4

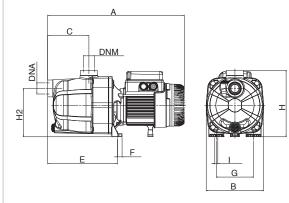
30

20

MODEL JETCOM 62	٨	D	C	E	E	G	u	H1	H2	IØ	I	DNA	DNM	PAC	(DIMENS	ONS	VOLUME	GROSS WEIGHT
MODEL	A	Б	U	Ľ	г	u			112	ιψ	L	GAS	GAS	L/A	L/B	Н	(mc)	Kg
JETCOM 62	406	170	122	208	14	111	198	-	144	9	-	1"	1"	470	240	240	0.027	7.5

JETCOM 82-SELF-PRIMING CENTRIFUGAL ELECTRIC PUMPS FOR DOMESTIC WATER SUPPLY

Liquid temperature range pumped: from 0 °C to +35 °C - Maximum ambient temperature: +40 °C



The performance curves are based on the kinematic viscosity values = 1 mm²/s and density equivalent to 1000 kg/m³. Curve tolerance according to ISO 9906.

	Ō		2	4	. 6	;	8	1	ο.	12	14	16	з.	QU	S gpm
Р	нΓ		2		4	6		8		10	12	2	14	QIN	/IP gpm
Pa	m 50														H ft
-		_													
100 -	40		$\mathbf{\mathbf{k}}$												-160
-	+			/		_									-120
300 -	30	JETO		2	\uparrow	+					-				100
-	+		_		\rightarrow		+	$ \square $							-80
00 -	20		-		Hs'9		+	+	+	+	\mathcal{T}	-			-60
-	+					0	— 7	6	5	1	\uparrow		\rightarrow		-40
00 -	10		-			_			-	4	3 2	2			-20
1	t														
0]	0		0,5	1	1	1,5		2	2,5		3	3,5	4		m ³ /h
	0		0,	2		0,4		0,6		0,8	3	1		Q	l/s
	ó		10		20		30		40		50	60		Q	l/min

ELECTRICAL DATA CAPACITOR MODEL P2 NOMINAL POWER SUPPLY P1 In 50 Hz MAX kW kW A HP Vc μF JETCOM 82 M 1x220-240 V ~ 0.85 3.8 450 0.6 0.8 12.5

MODEL	٨	R	C	F	F	G	н	H1	H2	IØ	1	DNA	DNM	PAC	(DIMENS	IONS	VOLUME	GROSS WEIGHT
MODEL	A	D	0	L	1	u		111	112	10	L	GAS	GAS	L/A	L/B	H	(mc)	Kg
JETCOM 82	406	170	122	208	14	111	198	-	144	9	-	1"	1"	470	240	240	0.027	7.7

Q US gpm

Q IMP gpm

ft

120

100

80

-60 -40

20

Q m³/h Q l/s

Q l/min

12

10

10

2,5

40

0,8

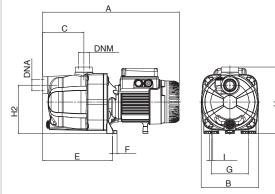
50

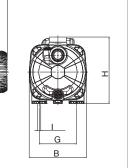
0,6

8

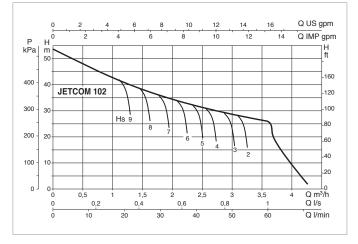


JET 102 - SELF-PRIMING CENTRIFUGAL ELECTRIC PUMPS FOR DOMESTIC WATER SUPPLY Liquid temperature range pumped: from 0 °C to +35 °C - Maximum ambient temperature: +40°C





The performance curves are based on the kinematic viscosity values = 1 mm²/s and density equivalent to 1000 kg/m³. Curve tolerance according to ISO 9906.

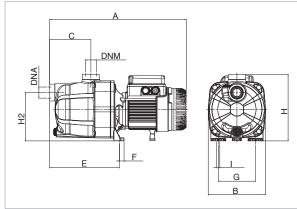


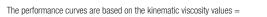
				ELECTRICAL DATA			
MODEL	POWER SUPPLY	P1	P2 N0	MINAL	In	CAPA	CITOR
	50 Hz	MAX kW	kW	HP	А	μF	Vc
JETCOM 102 M	1x220-240 V ~	1.13	0.75	1	5.1	16	450
JETCOM 102 T	3x230-400 V ~	1.04	0.75	1	3.3-1.9	-	-

MODEL	٨	D	C	E	E	G	u	H1	H2	IØ		DNA	DNM	PACK	DIMENS	ONS	VOLUME	GROSS WEIGHT
WODEL	A	D	U	Ľ	Г	u			112	ιø	L	GAS	GAS	L/A	L/B	Н	(mc)	Kg
JETCOM 102	425	170	122	208	14	111	203	-	144	9	-	1"	1"	470	240	240	0.027	9.5

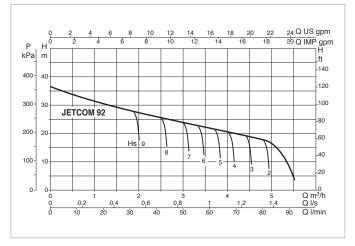
JETCOM 92-SELF-PRIMING CENTRIFUGAL ELECTRIC PUMPS FOR DOMESTIC WATER SUPPLY

Liquid temperature range pumped: from 0 °C to +35 °C - Maximum ambient temperature: +40°C





1 mm²/s and density equivalent to 1000 kg/m3. Curve tolerance according to ISO 9906.



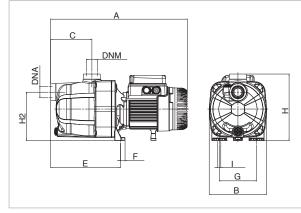
		ELECTRICAL DATA POWER SUPPLY P1 P2 NOMINAL In CAPACITOR 50 Hz MAX kW kW HP A μF Vc 1x220-240 V ~ 0.94 0.75 1 4.2 14 450													
MODEL	POWER SUPPLY	P1	P2 N0	MINAL	In	CAPA	CITOR								
	50 Hz	MAX kW	kW	HP	А	μF	Vc								
JETCOM 92 M	1x220-240 V ~	0.94	0.75	1	4.2	14	450								

MODEL	٨	R	C	F	F	G	Ц	H1	H2	IØ	1	DNA	DNM	PAC	K DIMENS	IONS	VOLUME	GROSS WEIGHT
MODEL	A	D	U	Ľ	Г	u			112	τø	L	GAS	GAS	L/A	L/B	Н	(mc)	Kg
JETCOM 92	425	170	122	208	14	111	203	-	144	9	-	1"	1"	470	240	240	0.027	8.7

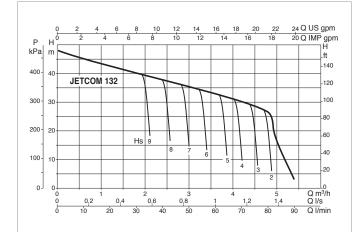




JET 132 - SELF-PRIMING CENTRIFUGAL ELECTRIC PUMPS FOR DOMESTIC WATER SUPPLY Liquid temperature range pumped: from 0 °C to +35 °C - Maximum ambient temperature: +40°C



The performance curves are based on the kinematic viscosity values = 1 mm²/s and density equivalent to 1000 kg/m³. Curve tolerance according to ISO 9906.



				ELECTRICAL DATA			
MODEL	POWER SUPPLY	P1	P2 N0	MINAL	In	CAPA	CITOR
	50 Hz	MAX kW	kW	HP	А	μF	Vc
JETCOM 132 M	1x220-240 V ~	1.49	1	1.36	6.6	25	450
JETCOM 132 T	3x230-400 V ~	1.43	1	1.36	4.7-2.7	-	-

MODEL	Δ	R	C	F	F	G	н	H1	H2	IØ	1	DNA	DNM	PAC	(DIMENS	IONS	VOLUME	GROSS WEIGHT
MODEL	~	D	U	L	'	u	11		112	10	L	GAS	GAS	L/A	L/B	H	(mc)	Kg
JETCOM 132 M	425	170	122	208	14	111	203	-	144	9	-	1"	1"	470	240	240	0.027	10.5
JETCOM 132 T	441	170	122	208	14	111	203	-	144	9	-	1"	1"	470	240	240	0.027	12.6

